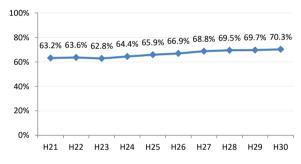
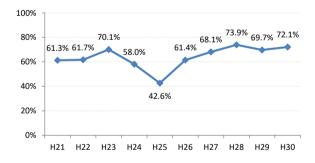
【大腸がん】精検受診率の推移

大腸	H21	H22	H23	H24	H25	H26	H27	H28	H29	H30
全国	63.2%	63.6%	62.8%	64.4%	65.9%	66.9%	68.8%	69.5%	69.7%	70.3%
広島県	64.9%	64.9%	67.4%	63.4%	59.3%	66.4%	70.4%	69.7%	68.3%	72.2%
広島市	61.3%	61.7%	70.1%	58.0%	42.6%	61.4%	68.1%	73.9%	69.7%	72.1%
呉市	77.5%	76.0%	88.1%	90.0%	89.5%	85.7%	85.4%	74.7%	76.1%	72.0%
竹原市	84.6%	75.0%	54.5%	44.4%	55.4%	60.0%	68.6%	72.4%	73.3%	76.3%
三原市	83.7%	79.6%	70.1%	73.6%	78.6%	77.0%	82.0%	80.6%	69.7%	70.6%
尾道市	57.4%	51.7%	47.2%	59.2%	68.9%	64.3%	70.5%	69.3%	74.6%	70.2%
福山市	74.0%	76.3%	72.9%	73.2%	73.8%	76.2%	75.5%	74.8%	70.4%	77.4%
府中市	70.0%	70.0%	67.4%	74.3%	72.3%	65.9%	51.3%	39.4%	59.6%	57.7%
三次市	67.2%	68.0%	47.6%	41.0%	49.7%	39.3%	31.1%	28.9%	40.4%	54.1%
庄原市	23.4%	46.7%	46.1%	29.3%	19.4%	31.1%	52.7%	49.5%	49.4%	60.3%
大竹市	18.8%	60.0%	87.1%	42.4%	74.8%	81.3%	79.2%	74.8%	76.8%	69.0%
東広島市	67.3%	65.2%	69.9%	76.7%	77.7%	74.4%	81.7%	79.2%	74.3%	83.8%
廿日市市	58.8%	62.1%	59.7%	72.6%	71.5%	70.6%	72.0%	67.3%	70.0%	80.4%
安芸高田市	44.9%	25.6%	51.9%	56.8%	52.8%	54.2%	63.1%	68.6%	43.3%	52.3%
江田島市	94.1%	76.0%	78.9%	92.7%	92.9%	85.1%	100.0%	39.1%	53.8%	60.7%
府中町	93.8%	94.3%	84.9%	82.8%	68.1%	72.2%	56.9%	61.2%	55.2%	68.5%
海田町	66.7%	70.8%	65.9%	80.8%	87.2%	80.6%	83.8%	72.4%	61.6%	78.7%
熊野町	79.0%	74.1%	72.6%	76.7%	69.4%	73.4%	86.1%	88.7%	81.0%	80.6%
坂町	60.0%	30.0%	72.7%	24.0%	65.4%	66.7%	46.3%	65.2%	63.2%	66.7%
安芸太田町	70.4%	76.2%	52.4%	59.5%	59.5%	80.0%	33.3%	28.2%	20.8%	28.0%
北広島町	66.7%	38.6%	49.1%	61.7%	66.7%	76.7%	84.4%	19.3%	63.8%	66.2%
大崎上島町	92.3%	87.1%	71.4%	90.5%	81.5%	77.8%	72.7%	71.4%	93.8%	100.0%
世羅町	81.5%	65.8%	28.2%	37.5%	43.3%	67.0%	63.2%	72.2%	63.4%	75.4%
神石高原町	66.0%	71.7%	73.0%	67.4%	82.6%	76.5%	69.4%	68.2%	55.6%	91.2%





広島市



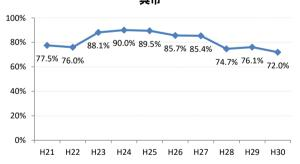
竹原市



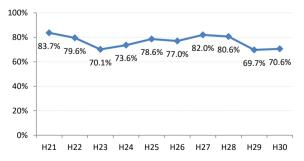
広島県



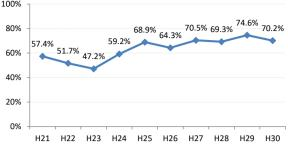
呉市

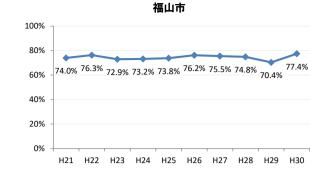


三原市

















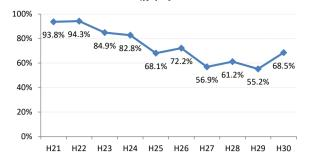




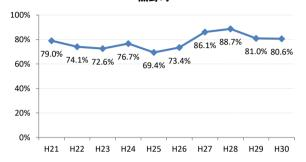




府中町



熊野町



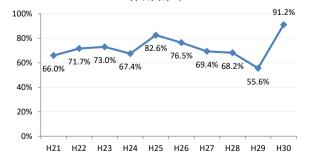
安芸太田町



大崎上島町



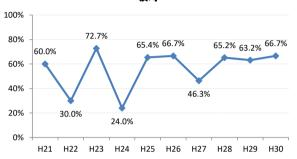
神石高原町



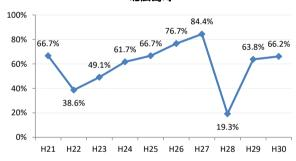
海田町



坂町



北広島町



世羅町

