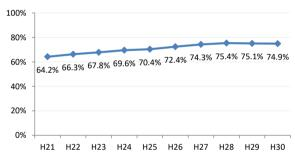
#### 【子宮頸がん】精検受診率の推移

子宮	H21	H22	H23	H24	H25	H26	H27	H28	H29	H30
全国	64.2%	66.3%	67.8%	69.6%	70.4%	72.4%	74.3%	75.4%	75.1%	74.9%
広島県	57.6%	54.5%	69.0%	70.6%	66.1%	72.5%	72.3%	74.4%	73.1%	72.6%
広島市	41.9%	36.9%	58.4%	52.8%	38.6%	58.4%	65.0%	70.5%	74.4%	71.7%
呉市	78.2%	80.3%	89.7%	88.3%	89.1%	87.3%	76.4%	78.9%	69.8%	62.8%
竹原市	100.0%	71.4%	90.9%	66.7%	90.9%	83.3%	100.0%	85.7%	82.4%	100.0%
三原市	83.9%	77.6%	74.5%	69.4%	80.9%	83.7%	83.7%	78.6%	80.9%	78.0%
尾道市	23.5%	17.1%	35.5%	53.7%	65.8%	50.0%	63.4%	67.1%	63.5%	55.7%
福山市	92.1%	83.3%	87.3%	91.9%	92.7%	93.9%	92.3%	93.4%	89.2%	91.5%
府中市	33.3%	18.8%	80.0%	83.3%	85.7%	50.0%	0.0%	45.5%	35.7%	68.8%
三次市	83.3%	37.5%	66.7%	37.9%	76.5%	50.0%	77.8%	43.8%	50.0%	26.3%
庄原市	46.7%	61.5%	69.2%	60.0%	33.3%	76.0%	77.3%	80.6%	72.0%	30.0%
大竹市	0.0%	43.8%	15.4%	42.1%	50.0%	73.9%	72.2%	57.1%	72.7%	76.0%
東広島市	47.7%	52.8%	67.9%	90.1%	86.5%	89.8%	90.8%	83.5%	75.4%	88.1%
廿日市市	42.0%	89.0%	54.9%	82.1%	79.7%	33.3%	34.0%	42.2%	54.3%	65.7%
安芸高田市	88.9%	23.1%	85.7%	90.9%	85.7%	73.3%	87.5%	84.6%	28.6%	40.0%
江田島市	75.0%	100.0%	85.7%	85.7%	100.0%	100.0%	100.0%	16.7%	66.7%	42.9%
府中町	52.5%	53.3%	81.6%	88.5%	65.6%	66.7%	29.6%	40.9%	40.0%	42.9%
海田町	87.5%	67.6%	61.4%	67.7%	37.2%	71.1%	84.6%	75.0%	39.3%	90.5%
熊野町	56.3%	61.5%	63.2%	47.4%	80.0%	84.6%	81.3%	72.2%	36.4%	50.0%
坂町	0.0%	0.0%	71.4%	0.0%	75.0%	77.8%	42.9%	83.3%	57.1%	
安芸太田町	50.0%		33.3%	66.7%	100.0%	100.0%	100.0%	100.0%		
北広島町	0.0%	6.7%	45.5%	45.5%	69.2%	88.9%	100.0%	28.6%	42.9%	100.0%
大崎上島町	100.0%	100.0%	50.0%	100.0%	100.0%	100.0%	80.0%	100.0%	100.0%	50.0%
世羅町	50.0%	50.0%	55.6%	63.6%	62.5%	80.0%	100.0%	85.7%	90.0%	83.3%
神石高原町	100.0%	85.7%	50.0%	0.0%	80.0%	76.9%	71.4%	100.0%	75.0%	100.0%

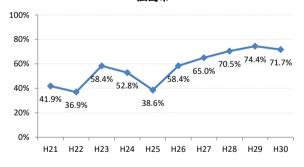




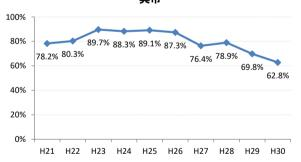
### 広島県



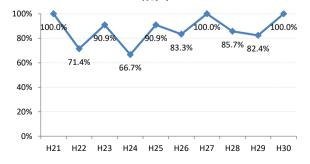
# 広島市



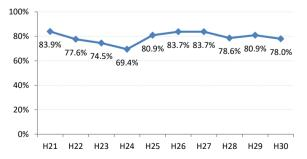
# 呉市



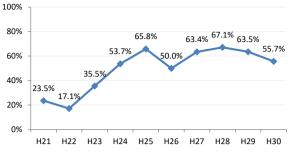




#### 三原市







100%

80%

60%

40%

20%

0%

33.3%

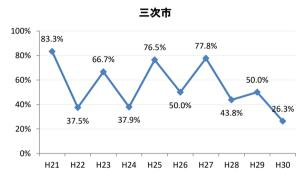






















100%











